

## Lahore College for Women University

# Admission Application Guideline


## **Account Creation Guide**

#### 1. Create your Account:

Open the Online admission application portal (<u>URL:http://oas.lcwu.xnrel.com/application/index.php</u>). And create your account.

	you can create your account by Create an account
	Login Enter your information below to login.
LCWU	Username
	Password
	Login Forgot password?
	Copyright © 2024   XNREL

By entering your email address and password you can click on create account option.



After this, you will get an email for confirmation. You can activate your account using the link given in the email.



LCWU | Admissions admission.lcwu@mail.effii.app Date: 03-05-2024 15:17:30

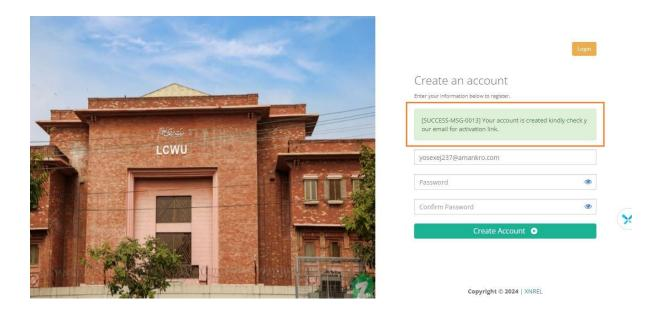
Subject: Online Account Created

#### Dear Applicant,

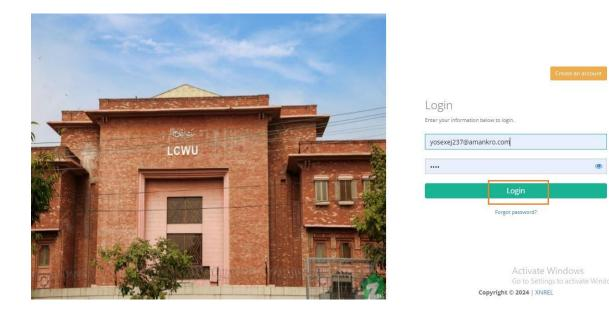
Thank you for signing up for your Lahore College For Women University admissions account.

To activate your account: Either, click the following link Click Here OR, copy and paste the following URL to the new browser windows, http://oas.lcwu.xnrel.com/application/activate-account.php? \_\_U=WU9TRVhFSjIzN0BBTUFOS1JPLkNPTQ==&\_\_CODE=OUIzNVc3

Best of luck....I Admission Office, LCWU



After activating your account, you can log in to your online admission application form.



### 2. Choose your program:

When you log in to the online application system you can choose the program in which you want to study

		yosexej237@amankro.com) 🕞 Log out						
U	Select Op	tion						
Lahore College for Women University		5.#	Program Group	50	ssion	Deadline	Guideline	
Children Star	0		Blended (12 Years)		11 2024	Thursday, May 30, 2024   14:00		
+ Apply for Admission	0	2	Graduate (MS, MPhil and PhD)	Fa	ll 2024	Thursday, May 30, 2024   14:00		
Applied Program(s)	0	3	Undergraduate (BS, Pharm D, DPT)	Fa	ll 2024	Thursday, May 30, 2024   14:00		
& Change Password						_		
එ Logout				Se	lect Program	l I		
							×	
	Copyright © 2	2024   XN	IRFI					